## 350SL 380SL 450SL 500SL 560SL

# 2018 Parts



#### MILLER'S INCORPORATED

#### General Information

We are dedicated to providing quality parts and accessories for the Mercedes Benz. All parts listed in this catalog are new, original or the finest reproduction available.

<u>Ordering Information</u> - To be sure you receive the part you want, include the year, model and serial number of your Mercedes. All orders must be pre-paid by check, credit card, or money order. International orders must be prepaid by wire transfer or PayPal. WE DO NOT SHIP OPEN ACCOUNT. There is no minimum order, we appreciate your business.

<u>International Shipments</u> - Shipping, packing and insurance charges on shipments to Hawaii, Alaska and outside the USA will be quoted on receipt of your order. Your order will be shipped after shipping charges have been paid.

<u>Domestic Shipments</u> - All order are shipped by the fastest, most economical method. Please include your street address for UPS or JEDEX shipping. Shipping, packing, and insurance charges will be added to your order based on the actual size and weight of your order. Next Day Air, 2nd Day Air & 3rd Day Air services are available at an additional charge. The minimum shipping charge is \$9.00.

<u>Core Deposit</u> - All cores must be returned prepaid in a REBUILDABLE condition before Core Deposits are refunded. Core Deposits may be avoided by sending the exchange part prepaid with your order.

Return Policy - Any part that is not satisfactory may be returned in new condition in the original packaging within 30 days of purchase for a refund, less 20% restocking charge. Returns must be shipped with a copy of the invoice enclosed. Electrical, electronic, "special order", carpets, interior, convertible tops, floor mats and books/manuals are NO7 RETURNABLE. No credits or refunds will be issued on merchandise without prior approval.

<u>Damaged Shipments</u> - If your order is damaged in shipment, please contact us immediately and save all packing materials. We cannot be responsible for damaged or lost items unless we initiate the claim. *All ship-ments are insured for full replacement value*.

<u>Warranty</u> - All products supplied are of the highest quality and workmanship. Warranty is subject to manufacturer's quarantee and all other liability is waived. We cannot warranty any part installed improperly. Warranty is limited to replacement of defective part and is not extended to any further damage incurred or labor charges.

All prices are subject to change without notice

We are not an authorized Mercedes Benz Dealer

# Table of Contents 280SL 350SL 380SL 450SL 500SL 560SL 350SLC 450SLC 500SLC

Subject	Page	Subject	Page
DASHTOPS \ WINDSCREENS	4	BUMPERS	15
HARDTOP HOISTS & HOLDERS	5	DOORS	17
RUBBER	6	HARDTOP	17
SUNROOF SEALS	9	WINDSHIELD	17
FILTERS	9	ELECTRICAL LIGHTING	18
SPARK PLUG WIRE SETS	10	MIRRORS	23
IGNITION \ TUNE UP	10	HEATING AND A\C	23
INTERIOR LEATHER \ VINYL	11	WHEEL COVERS	23
SEAT PADS	11	sноскs	24
CARPET KITS	14	BRAKES	25
CONVERTIBLE TOPS	14	STEERING	27
EXTERIOR BODY MOULDINGS	14	EXHAUST	28
FRONT GRILLE	14	FRONT AXLE	28
HOOD \ TRUNK	15	FUEL SYSTEM	30
		RADIATOR \ COOLING	30



#### DASH70PS



<u>Dashtop</u> custom designed dashboard covers all dash tops. Dash covers are supplied with installation instructions and mounting adhesives. Black is the standard color.

705 All Mercedes Benz 107 Chassis - ALL SL'S AND SLC'S

COLOR: Any Dashtop can be provided in "Shadow Blue" Color for an additional \$10.00

#### WINDSCREENS



86-3074 For all 107 Chassis - 350SL, 380SL, 450SL, 500SL & 560SL

SL windscreens reduce drafts and wind noise to enjoy your convertible without the windblown look


#### OTHER ACCESSORIES

00-0002	Windshield decal with Daimler signature
00-9023	Plastic pouch with Mercedes Benz logo for owner's manual
00-9024	Mercedes Benz first aid kit

#### Hardtop Hoists & Holders

00-9027 Hardtop Hoist - Manual design with rigid bar, rope and pulley for all 113 and 107 Chassis SL's from 1963 to 1989.







00-9029 Hardtop Holder - Aluminum cart design with four casters for a very stable transport. This has been our standard for years. For all 113 and 107 Chassis (Cover Included) .


**00-9101** Cloth storage cover for use with hardtop holder 00-9029 above.

00-0128 Cockpit Cover for all SL's

327-999 Burl Wood shift knob is available for all 107 Chassis Cars.



698 Haynes Manual



#### Rubber Kits

The kit is designed to provide the most commonly used seals in the average painting or re sealing of the car. Hardtop seals are not included and sold separately.

Kit Part Number: 99-3100

Kit Application: 450SL, 380SL, 350SL, &

**500SL Convertibles** 

Qty	<b>Description</b>
1	Door seal left
1	Door seal right
2	Door handle gasket
1	Boot cover lid seal
1	Trunk deal
1	Pillar post seal left
1	Pillar post seal right
1	Front roof frame seal
1	Side window seal - top
1	Side window seal - top
1	Side window seal - back
1	Side window seal - back
1	Trunk handle base pad
1	Grill shell to hood seal

Kit Part Number: 99-3150

**Kit Application:** 560SL Convertible

<u>Qty</u>	<u>Description</u>
1	Door seal - left
1	Door seal - right
2	Door handle gasket
1	<b>Boot cover lid seal</b>
1	Trunk seal
1	Pillar post seal - left
1	Pillar post seal - right
1	Front roof frame seal
1	Side window seal - top
1	Side window seal - top
1	Side window seal - back
1	Side window seal - back
1	Trunk handle base pad
1	Grill shell to hood seal

#### RUBBER KITS

Kit Part Number: 99-3200

Kit Application: 380SLC & 450SLC Coupe

<u>Qty</u>	<u>Description</u>
1	Rear back glass seal
1	Door seal left
1	Door seal right
1	Trunk seal
2	Door handle gasket
1	Upper door seal - left
1	Upper door seal - right
1	Trunk handle base pad
1	Grill shell to hood seal

**Kit Part Num-** 55-3100

ber:

**Kit Application:** Hard Top Seal Kit for

350SL 380SL 450SL 500SL 560SL

<b>Qty</b>	Part Number	<b>Description</b>
1	77-3019	Front roof frame seal
1	72-3003	Side window seal
1	72-3004	Side window seal
1	77-3219	Rear Base Seal

Kit Part Number: 77-3100

**Kit Application:** Soft Top Frame Seal Kit for

350SL 380SL 450SL 500SL 560SL (107 chassis)

<b>Qty</b>	Part Number	<b>Description</b>
1	77-3019	Front roof frame seal
1	72-3005	Side window seal – top left
1	72-3006	Side window seal – top right
1	72-3011	Side window seal – back left
1	72-3012	Side window seal – back right
1	77-3020	Soft Top Rear Base Seal

#### Rubber - WEATHER STRIPS/SEALS FOR THE SL CON-VER718LE

69-3005	Pillar Post Seal - Driver side - All SL's		
69-3006	Pillar Post Seal - Passenger side - All SL's		
72-3001	Door Seal - Driver side - All SL's except 560SL		
72-3002	Door Seal - Passenger side - All SL's except 560SL		
72-3005	Side window seal - top - Driver side - All SL's		
72-3006	Side window seal - top - Passenger side - All SL's		
72-3011	Rear door glass, vertical - Driver side - All SL's		
72-3012	Rear door glass, vertical - Passenger side - All SL's		
72-3013	Small rubber seal at front end of window sealing brush - Driver side - All SL's		
72-3014	Small rubber seal at front end of window sealing brush - Passenger side-All SL's		
72-3015	Rubber seal at door panel rear edge - Driver side		
	380SL 107.045		
	450SL 107.044		
72-3016	Rubber seal at door panel rear edge -Passenger side		
	380SL 107.045		
	450SL 107.044		
75-3002	Trunk seal - All SL's		
75-3003	Convertible top lid cover seal - All SL's		
77-3019	Front roof frame seal - All SL's		
77-3020	Convertible top base seal - All SL's		
75-3001	Trunk Handle Base Gasket - All 107 Chassis		

#### Rubber - WEATHER STRIPS / SEALS JOR THE SLC COUPE

67-3001	Rear window seal - All SLC 'S
72-3001	Weather strip, Driver side Door, Bottom - All SLC 'S
72-3002	Weather strip, Passenger side Door, Bottom - All SLC 'S
72-3007	Weather strip, Driver side Door - Top - All SLC 'S
72-3008	Weather strip, Passenger side Door - Top - All SLC 'S
75-3001	Trunk Handle Base Gasket - All 107 Chassis
75-3004	Trunk Seal All SLC 'S
76-3002	Outside Door Handle Base Pad - All SLC's & SL's except the 560SL

#### Rubber-074ER

88-3080	Grille Shell to Hood Seal - All 107 Chassis
76-3010	Outside Door Handle Base Pad - 560SL only

#### RUBBER - WEATHER STRIPS / SEALS FOR THE SL HARDTOP

Hardtop Door Glass seal - Top & Back - Driver side - All SL's Hardtop Door Glass seal - Top & Back - Passenger side - All SL's Front roof frame seal - All SL's		
su	MROOF SEALS - SLC	
Sunroof Seal - either side - All SLC 'S		
Sunroof Seal - rear - A	All SLC 'S	
	J1L7ERS	
EGR System Air Filter		
· · · · · · · · · · · · · · · · · · ·	M116.960	
	M116.962	
	M117.967	
	N/117 000	
· · · · · · · · · · · · · · · · · · ·	M117.982	
	M116 060	
	M116.960 M116.962	
	M117.985	
· · · · · · · · · · · · · · · · · · ·	M117.967	
	107.044 up to 028299 Fed	
	107.024 up to 011199 Fed	
	107.024 up to 011190 CA	
	107.021 up to 011130 e11	
	M116.960/116.962	
380SLC	M116.960	
450SL,SLC	M117.982/117.985	
Power Steering Filter		
450SL,SLC	M117.982 up to 030108	
Power Steering Filter		
All other 107 Chassis		
Fuel Filter		
380SL	107.045	
380SLC	107.025	
560SL	107.048	
	Sunroof Seal - either Sunroof Seal - either Sunroof Seal - front - Sunroof Seal - rear - A  EGR System Air Filte 380SL,SLC 380SL 560SL Air Filter 450SL,SLC 380SL 450SL,SLC 560SL Fuel Filter - EFI Inject 450SL 450SLC Oil Filter Kit 380SL 380SL 380SL 380SL 750SLC Power Steering Filter 450SL,SLC Power Steering Filter All other 107 Fuel Filter 380SL 380SL 380SL 380SL 380SL 380SL 380SL	

47-8008	Fuel Filter - CIS Inje 280SL 280SLC 350SL 350SLC 450SL 450SLC 450SLC	ction 107.042 from 001836 107.022 from 002391 107.043 from 012224 107.023 from 010805 107.044 from 028300 Fed 107.024 from 011200 Fed 107.024 from 011191 CA
	500SL	107.046
	SPA	IRK PLUG WIRE SETS
15-3002	Wire Set - Push-On T	
15 2002		M117.982 up to 019173
15-3003	Wire Set - Stud Conr	
		M117.982 from 019174
15 2004	450SL,SLC	M117.985
15-3004	Wire Set	M116 060
	380SL,SLC 380SL	M116.960 M116.962
	300SL	W1110.902
	191177	90N / TUNE-UP - BOSCH
15-3021	Distributor Cap Early	y V-8
	450SL,SLC	M117.982 up to 019173
15-3022	Distributor Cap	
	450SL,SLC	
	450SL,SLC	M117.985 up to 052867
15-3023	Distributor Cap	
	380SL,SLC	M116.960
	380SL	M116.962
	450SL,SLC	M117.985 from 052868
15-3024	Distributor Cap	) (14 = 0 C=
4.5.000	560SL	M117.967
15-3029	Trigger Points	N. 1.1.7.000 C 01.0044
15 2020	450SL,SLC	M117.982 from 016344
15-3030	Distributor Rotor	M117.000
	380SL,SLC	M117.960
	450SL,SLC	M117.982 up to 005018
	450SL,SLC	M117.982 from 030109
15 2021	450SL,SLC	M117.985
15-3031		
	Distributor Rotor	M117 002 from 005010
	450SL,SLC 450SL,SLC	M117.982 from 005019 M117.982 up to 030108

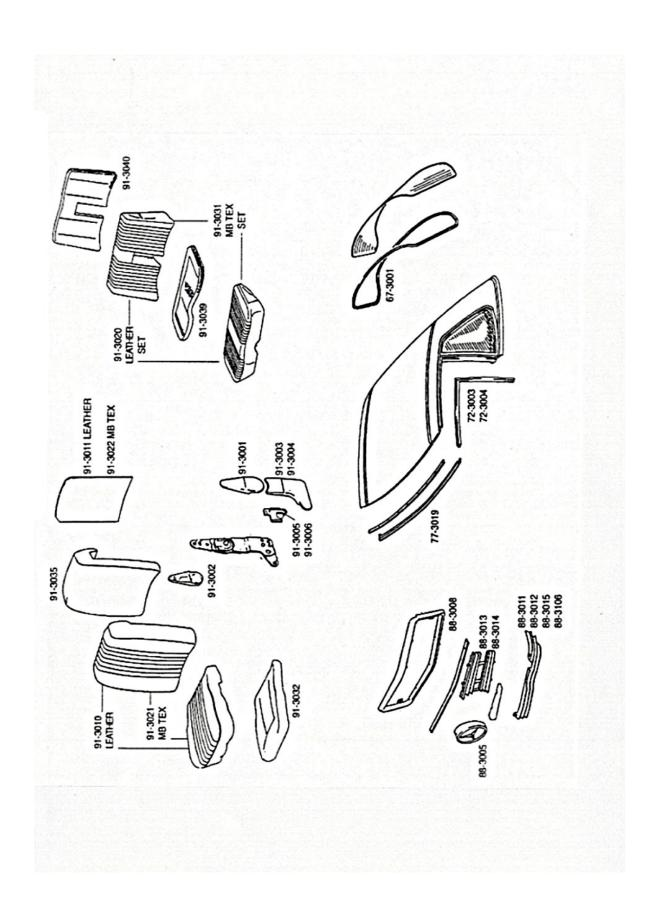
15-3032	Distributor Rotor
	380SL M116.960/116.962
	380SLC M116.960
15-3037	Points with Long Wire
	450SL,SLC M117.982 up to 019173
54-2151	Ignition Coil, Blue Transistorized Ignition
	380SL 107.045 through 1981
	450SL,SLC 107.044
	INTERIOR TRIM
91-3001	Chrome Seat Hinge Cover - Upper Driver side
	450SL 107.044 up to 042309 Fed
	450SL 107.044 up to 043357 CA
91-3002	Chrome Seat Hinge Cover - Upper Passenger side
	380SL 107.045
	450SL 107.044 up to 042309 Fed
	450SL 107.044 up to 043357 CA
91-3003	Chrome Seat Hinge Cover - Driver side Seat - Lower - All 107 Chassis
91-3004	Chrome Seat Hinge Cover - Passenger side Seat - Lower - All 107 Chassis
91-3005	Retainer for Seat Hinge Cover - Driver side - All 107 Chassis
91-3006	Retainer for Seat Hinge Cover - Passenger side - All 107 Chassis
	トライランドラ ログラミカロカ

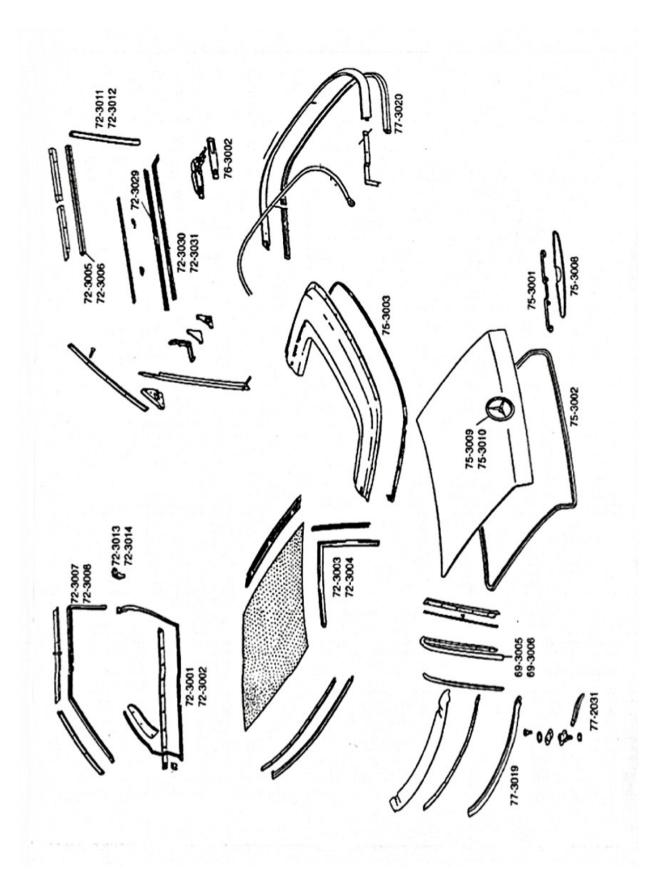
### LEATHER INTERIOR Free Samples Available Upon Request

91-3010	Front Seat Cover Set (For One Seat) - All 107	7 Chassis
91-3012	Headrest Cover - All 107 Chassis	
91-3013	Front Arm Rest - All 107 Chassis	
91-3019	Rear Jump Seat non folding - 107 Chassis -	
SL Models		
91-3020	Rear Seat Cover Set - 107 Chassis - SLC	
Models		
		William Hill

#### MB 7EX VINYL INTERIOR Tree Samples Available Upon Request

91-3021	Front Seat - All 107 Chassis
91-3023	Head Rest Cover - All 107 Chassis
91-3024	Front Arm Rest - All 107 Chassis
91-3025	Soft Top Lid Cover - All 107 Chassis
91-3026	Door Panel - 107 Chassis, SL Models
91-3027	Door Panel - 107 Chassis, SLC Models
91-3028	Rear Jump Seat non-Folding - 107 Chassis, SL Models
91-3031	Rear Seat Set - 107 Chassis, SLC Models





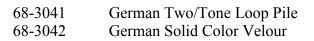
#### INTERIOR - SEAT PADS - ALL SL'S ORIGINAL RUBBERIZED HORSEHAIR

91-3034	Front seat bottom pad - either side - All SL's from 1972-1989
91-3037	Front Seat Back Pad - either side - All SL's from 1974-1985

#### INTERIOR SEAT PADS ALL SLC'S

91-3032	P1-3032 Front Seat Bottom Pad - ei		
	380SLC	107.025	
	450SLC	107.024	
91-3035	Front Seat Back Pa	d - either side	
	380SLC	107.025	
	450SLC	107.024	







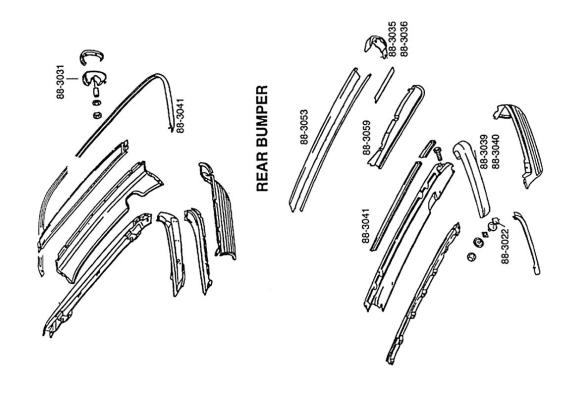
77-3014 Original German Canvas Top Colors: Tan, Black, Brown, Navy Blue; Custom Colors Available Please Inquire for Price & Availability

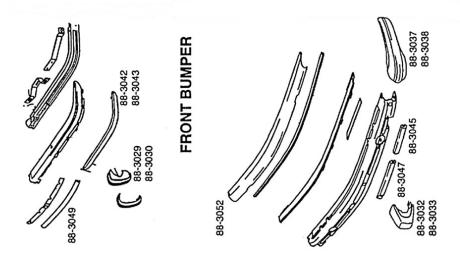
#### EXTERIOR BODY MOLDINGS

69-3007	Molding - Rear Fender, Driver side - All SL's
69-3008	Molding - Rear Fender, Passenger side - All SL's
69-3009	Molding - Rear Fender, Driver side - All SLC's
69-3010	Molding - Rear Fender, Passenger side - All SLC's
69-3014	Molding - Rocker Panel, Driver side - All SL's
69-3015	Molding - Rocker Panel, Passenger side - All SL's
72-3040	Molding - Driver side Door - All 107 Chassis
72-3041	Molding - Passenger side Door - All 107 Chassis
88-3055	Molding - Front Fender, Driver side - All 107 Chassis
88-3056	Molding - Front Fender, Passenger side - All 107 Chassis
88-3057	Molding - above Headlight, Driver side - Eye Brow - All 107 Chassis
88-3058	Molding - above Headlight, Passenger side - Eve Brow - All 107 Chass



88-3005 88-3006 88-3008 88-3009 88-3010 88-3013	Center Grille Star - All 107 Chassis Hood Emblem - Mercedes Logo - All 107 Chassis Grille Shell - All 107 Chassis Grille Bar - Driver side - All 107 Chassis Grille Bar - Passenger side - All 107 Chassis Grille Screen - Center Driver side - All 107 Chassis Grille Screen - Center Passenger side - All 107 Chassis		
	<b>400D</b>		
68-3001 88-2012 88-3002 88-3006	Hood Pad—Large Section - All 107 Chassis Hood Stop - Threaded Stud with Cap - All 107 Chassis Hood Release Cable - All 107 Chassis Hood Badge - 107 Chassis		
TRUNK			
81-3017 81-3019 81-3021 75-3008 75-3009	Trunk Emblem "450SL" Designation Trunk Emblem "380SL" Designation Trunk Emblem "560SL" Designation Trunk Lid Handle - All 107 Chassis Trunk Star  280SLC 107.022 350SLC 107.023 380SLC 107.025 450SLC 107.024		
75-3010	Trunk Star  280SL 107.042  350SL 107.043  380SL 107.045  450SL 107.044  500SL 107.046		
	BUMPERS		
88-3032 88-3033 88-3034 88-3035	Bumper Guard, Front - Driver side - 107 Chassis w/Bumper Shocks from 1974 Bumper Guard, Front - Passenger side - 107 Chassis w/Bumper Shocks from 1974 Bumper Guard, Rear - Driver side - 107 Chassis w/Bumper Shocks from 1974 Bumper Guard, Rear - Passenger side - 107 Chassis w/Bumper Shocks from 1974		
88-3036	Bumper End - Driver side Front - 107 Chassis w/Shock Absorber Bumpers		





88-3037 88-3039 88-3041 88-3042 88-3049 88-3052 88-3053	Bumper End - Passenger side Front - 107 Chassis w/Shock Absorber Bumpers Bumper End - Passenger side Rear - 107 Chassis w/Shock Absorber Bumpers Rubber Rail - Rear Bumper - 107 Chassis w/Shock Absorber Bumpers Rubber Rail - Driver side Front Bumper - 107 Chassis w/Non-Shock Absorber Bumpers Rubber Rail - Front Central Bumper - 107 Chassis w/Non-Shock Absorber Bumpers Chrome Cover - Front Bumper - 107 Chassis w/Shock Absorber Bumpers Chrome Cover - Rear Bumper - 107 Chassis w/Shock Absorber Bumpers		
	DOORS		
72-2060 72-3029 72-3030 72-3031 72-3042 72-3043 76-3001 76-3002 76-3003	Repair Kit - Window Regulator - 107 Chassis Outer Door Glass Brush - Either side - 107 Chassis Inner Door Glass Brush - Driver side - 107 Chassis Inner Door Glass Brush - Passenger side - 107 Chassis Molding - Window Ledge, Driver side Molding - Window Ledge, Passenger side Window Crank Handle - 107 Chassis - Early Models w/Manual windows Door Handle Base Pad - 107 Chassis Chrome Plastic Square (Door Trim Panel) 107 Chassis 380SL 107.045 Window Motor - Driver side - All		
82-3067 82-3068	Window Motor - Driver side - All Window Motor - Passenger side – All		
	VACUUM ELEMENTS CENTRAL LOCKING		
80-3013	Vacuum Check Valve Two Tone Black & Blue color - Most 107 Chassis		
	HARD70P		
68-3002	O-Ring for Folding and Hardtop Locks - above Windshield  380SL 107.045  450SL 107.044 from 004182  560SL 107.048		
69-3018	Molding - at Hardtop Lower Edge - Driver side Rear 380SL 107.045 450SL 107.044 560SL 107.048		
69-3019	Molding - at Hardtop Lower Edge - Passenger side Rear 380SL 107.045 450SL 107.044 560SL 107.048		
77-2031	Handle - Hard Top Lock - All SL's		

#### WINDSHEILD - WIPERS & WASHER

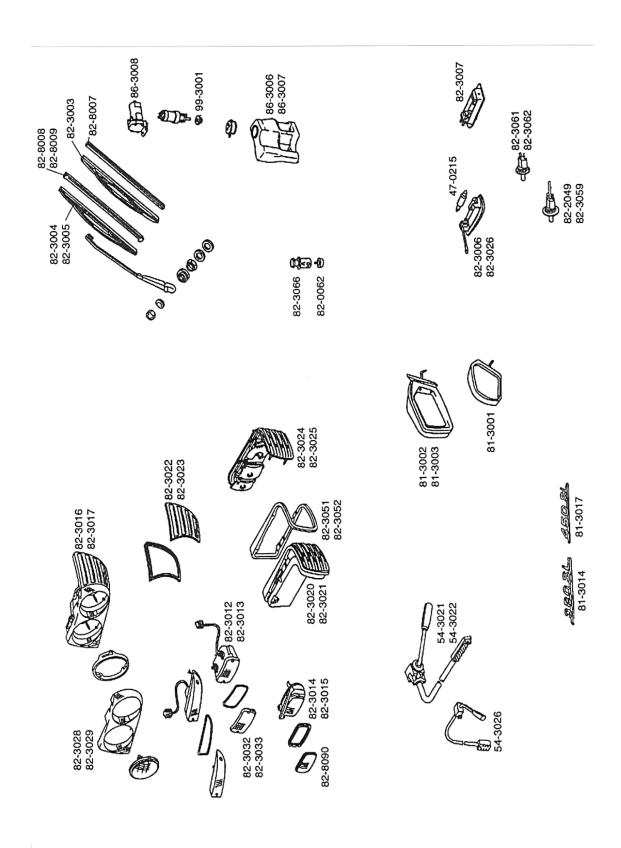
82-3005	Wiper Blade Assembly - 19 Inch		
82-8008	Wiper Insert - 18 Inch		
82-8009	Wiper Insert - 19 Inch		
86-3001	Windshield Washer Nozzle - All 107 Chassis		
86-3002	Windshield Washer Check Valve		
86-3003	Filler Cap for Windshield Washer Container		
	450SL 107.044 up to 047067		
	450SLC 107.024 up to 021803		
86-3007	Windshield Washer Container		
	380SL 107.045		
	380SLC 107.025		
	450SL 107.044 from 04706450SLC		
	107.024 from 021804		
	560SL 107.048		
86-3008	Electric Windshield Washer Pump		
	450SL 107.044 up to 047067		
	450SLC 107.024 up to 021803		
86-3012	Filler Cap for Windshield Washer Container		
	380SL 107.045		
	380SLC 107.025		
	450SL 107.044 from 047068		
	450SLC 107.024 from 021804		
	ELECTRICAL LIGHTING   LENSES		
82-3006	Front Dome Light		
	280SLC 107.022 from 004114		
	350SL 107.023 from 011971		
	380SL 107.025		
	450SLC 107.024 from 019098 Fed		
	from 019057 CA		
	450SLC 5.0 107.026		
	500SL 107.026		
82-3012	Front Blinker Assembly - Driver side - 107 Chassis from '74 w/ Bumper S	hocks	
82-3013	Front Blinker Assembly - Passenger side		
	- 107 Chassis from '74 w/ Bumper Shocks		
82-3014	Fog lamp Assembly - Driver side - 107 Chassis		
82-3015	Fog lamp Assembly - Passenger side - 107 Chassis		
82-3022	Front Blinker Lens (next to headlight) - Driver side Amber - All 107 Chass	Front Blinker Lens (next to headlight) - Driver side Amber - All 107 Chassis	
82-3023	Front Blinker Lens (next to headlight) - Passenger side Amber - All 107 Chassis		
82-3024	Taillight Lens - Driver side - All 107 Chassis		

82-3025 82-3027	Taillight Lens - Passenger side - All 107 Chassis Glove Box Light	
	280SL	107.042 up to 003212
	280SLC	107.022 up to 004113
	350SLC	107.043 from 005330 up to 013155
	350SLC	107.023 from 000017 up to 011970
	380SL	107.045
	380SLC	107.025
	450SL	107.044
	450SLC	107.024
82-3028		ver side - 107 Chassis
82-3029		senger side - 107 Chassis
82-3032	•	Rectangular) - Driver side Amber
	380SL	107.045
	380SLC	107.025
		107.044 from 015082
		107.024 from 004128
02 2022	560SL	
82-3033	•	Rectangular) - Passenger side Amber
	380SL	107.045
	380SLC 450SL	107.025 107.044 from 015082
	450SLC	
	560SL	107.048
82-8090		ar Glass) - either side - All 107 Chassis
02-0070		
	ELECTRI	CAL – SWITCHES AND KNOBS
20-3074		an, 212° F - All 107 Chassis
46-3027	1gmillon Switch - (1 280SL	The electrical part on the back of the key switch) 107.042 from 007870
	280SL 280SL	107.042 from 007870 107.022 from 008366
	380SL	107.045
	500SL	107.045
	560SL	107.048
54-3015		ch - Aluminum Housing
313013	450SL	from Trans. #026591
	450SLC	from Trans. #026591
54-3031	Switch, Turn Signal	
	280SL	107.042 from 000989
	280SLC	107.022 from 001212
	350SL	107.043 from 012084
	380SL	107.045
	380SLC	107.025

	450SL	107.044 from 028300 Fed
		from 028293 CA
	450SLC	107.024 from 011200 Fed
		from 011191 CA
	500SL	107.046
	560SL	107.048
82-3034	Switch, Hazard Flash	ner - Most 107 Chassis
82-3042	Switch, Window, Co.	nsole - either side
	380SL	107.045 from 1982
	500SL	107.046
	560SL	107.048
82-3043	Switch, Hazard Flash	ner
	280SL	107.042 from 011569
	380SL	107.045 from 1982
	380SLC	107.025 from 1982
	500SL	107.046 from 000987
	560SL	107.048
82-3053	Switch, Window Cor	nsole, Driver side (w/Safety Button)
	380SLC	
	450SLC	107.024 from 008203 Fed from 008208 CA
	450SLC 5.0	107.026 from 001876
	500SLC	
82-3054		nsole, Passenger side (w/o Safety Button)
	380SLC	· · · · · · · · · · · · · · · · · · ·
	450SLC	107.024 from 008203 Fed
		from 008208 CA
	450SLC 5.0	107.026 from 001876
	500SLC	107.026 from 001876
82-3055	Switch, Window Rea	r - Driver side & Passenger side
	380SLC	<u>e</u>
	450SLC	107.024 from 008203 Fed
		from 008208 CA
	450SLC 5.0	107.026 from 001876
	500SLC	107.026 from 001876
82-3059	Switch, Door Contac	
	380SL	107.045
	450SL	107.044
82-3063		erature Receiver Drier, 52° C (2 Wire Leads)
3_ 3 3 3 3	450SL	107.044- from 021762 Fed, up to 042309 Fed.
		From 021763 CA up to 043357 CA
	450SLC	107.024- from 008203 Fed, up to 019097 Fed.
		From 008208 CA, up to 019056 CA
		110111 000200 C/1, up to 017000 C/1

#### ELECTRICAL - OTHER

00-8005	Antenna Mast w\ Nylon Cord - 900 mm - Rear Mounted - 107 Chassis 1977 thru 1983	
11-0000		
15-2001	Antenna - Manual (Reproduction) - Front Mounted - All 107 Chassis Starter - Rebuilt (\$50.00 Core Deposit Required)	
13-2001	380SL,SLC	± '
	· · · · · · · · · · · · · · · · · · ·	M116.962
		M117.982 up to 030108
	450SL,SLC 1	M117.982 up to 030108 M117.985 from 013051
		M117.967
15-3011	Alternator - 55 Amp	WIII/
54-2160	Ballast Resistor - 0.6 Ohm Silver Bracket	
34-2100		107.025
		107.045
		107.044
		107.024
54-2161	Ballast Resistor - 0.4 O	
0.2101		102.025
		107.045
		107.044
	450SLC	107.024
54-2170	Voltage Regulator - External	
	2 2	107.044 up to 021762
	450SLC	107.024 up to 008207
54-3061	Sensor for Temperature	e Gauge - All 107 Chassis
54-3070	Clock	-
	350SL	107.043 up to 008930
	350SLC	107.023 up to 010968
	450SL	107.044 up to 014753
	450SLC	107.024 up to 003812
54-2130	Flasher Relay	
	380SL	107.025 from 1982
		107.025 from 1982
		107.048
82-0062		Lighter - All Chassis 107
82-3066	Cigar Lighter Insert - A	All Chassis 107



#### MIRRORS

81-3008 81-3011 81-3012 81-3014 81-3015 81-3016	Inside Rearview Mirror - All 107 Chassis Outside Large Mirror Glass Driver side - Most 107 Chassis Outside Large Mirror Glass Passenger side - Most 107 Chassis Mirror Handle Kit - All 107 Chassis Outside Driver side Mirror Glass - Small - Most early 107 Chassis Outside Passenger side Mirror Glass - Small - Most early 107 Chassis			
	HEATIN	G AND AIR CONDITIONING		
13-3002	A/C Compressor Wit	th Clutch		
	380SL,SLC	M116.960		
	380SL	M116.962		
	450SL,SLC	M117.982/985		
83-3006	Receiver Drier			
	380SL	107.045		
	380SLC	107.025		
	450SL	107.044 from 035460		
	450SLC	107.024 from 015125		
83-3008	A/C Servo Unit			
	450SL	107.044 from 042310 Fed		
		from 042358 CA		
	450SLC	107.024 from 019098 Fed		
		from 019057 CA		
83-3036	Climate Control Am	plifier		
	380SL	107.045 up to 1981		
	380SLC	107.025 up to 1981		
	450SL	107.044 from 042310 Fed		
		from 043358 CA		
	450SLC	107.024 from 019098 Fed		
		from 019057 CA		
83-3039	Evaporator Expansio	n Valve - All 107 Chassis		
		WHEEL COVERS		

40-2007	Alloy Wheel Lug Bolt - All 107 Chassis - except 560SL
40-2010	14" Hub Cap (unpainted) - All 107 Chassis with Hub Caps
40-3001	Large Center Hub Cap - Silver Alloy Wheel - All 107 Chassis except 560SL
40-3002	Small Center Hub Cap - Silver Alloy Wheel - 560SL 107.048

#### SHOCK ABSORBERS - BILSTEIN

32-8100	Front Shock Absorbe	r - All 107 Chassis except 560SI			
32-3100	Front Shock Absorber - All 107 Chassis except 560SL Front Shock Absorber - 560SL 107.048				
32-8101	Rear Shock Absorber - All 107 Chassis				
32 0101	Treat Shock Hosoroel	THI TO CHASSIS			
		BRAKES			
00-9062	ATE Brake Fluid - D	ot 4 - 1\2 Liter Can			
42-2007	Rear Brake Pads - Al	l 107 Chassis			
42-2016	Front Brake Pads				
	350SL	107.043 up to 009599			
	350SLC	107.023 up to 005715			
	450SL	107.044 up to 009729			
	450SLC	107.024 up to 000744			
42-3004	Front Brake Pads				
	560SL	107.048			
42-8003	Front Brake Pads				
	280SL	107.042 up to 007869			
	280SLC	107.022 up to 008365			
	350SL	107.043 from 009600			
	350SLC	107.023 from 005716			
	450SL	107.044 from 009730 up to 062584			
	450SLC	107.024 from 000745 up to 030280			
42-8004	Front Brake Pads - fo				
	280SL	107.042 from 007870			
	280SLC	107.022 from 008366			
	380SL	107.045			
	380SLC	107.025			
	450SL	107.044 from 062585			
	450SLC	107.024 from 030281			
42 0010	500SL	107.046			
42-8010	Brake Pad Wear Sens	sors - All 107 Chassis			
	BRAKE -	DISC & EMERGENCY SHOE KITS			
42-2030	Emergency Brake Sh	oe Kit - All 107 Chassis			
42-3001	Front Brake Disc - V				
12 3001	350SL	107.043 up to 009599			
	350SLC	107.023 up to 005715			
	450SL	107.044 up to 009729			
	450SLC	107.024 up to 000744			
42 2002	Front Brake Disc - V	antad			
42-3002	280SL	107.042 up to 007869			
	280SLC	107.042 up to 007809 107.022 up to 008365			
	ZOUSLC	107.022 up to 000303			

	350SL	107.043 from 009600
	350SLC	107.023 from 005716
	450SL	107.044 from 009730 up to 062584
42-3003	450SLC Front Brake Disc - V	107.024 from 000745 up to 030280
42-3003		107.042 from 007870
	280SL 280SL	107.042 from 007870 107.022 from 008366
	380SL	107.045
	380SLC	107.045
		107.023 107.044 from 062585
	450SL	
	450SLC	107.024 from 030281
42-3015	500SL Front Brake Disc - V	107.046
42-3013	560SL	107.048
35-2090	Rear Brake Disc	107.048
33-2090	380SL	107.045
	380SLC	107.045
	450SL	107.023
	450SLC	107.044
	430SLC	107.024
	2	BRAKES – CALIPERS
42-2017	Front Caliper Lock	Plate (Bowed)
	450SL	107.044 up to 036454
	450SLC	107.024 up to 015762
42-2000	Front Brake Caliper	
	350SL	107.043 up to 009599
	350SLC	1
	450SL	107.044 up to 009729
	450SLC	107.024 up to 000744
42-3012		- Driver side - all except 560 SL
42-3013		- Passenger side - all except 560 SL
42-3025	Front Brake Caliper	
	280SL	107.042 up to 007869
	280SLC	107.022 up to 008365
	350SL	107.043 from 009600
	350SC	107.023 from 005716
	450SL	107.044 from 009730 up to 062584
	450SLC	107.024 from 000745 up to 030280
42-3026	Front Brake Caliper	-
	280SL	107.042 from 007870
	280SLC	107.022 from 008366
	380SL	107.045
	380SLC	107.025
	450SL	107.044 from 062585
	450SLC	107.024 from 030281

500SL 107.046

#### BRAKES - MASTER CYLINDER & RESERVIOR

42-2013	Brake Master Cylinder				
	350SL	107.043 up to 011507			
	350SLC	107.023 up to 009849			
	450SL	107.044 up to 021171			
	450SLC	107.024 up to 007849			
43-3001	Brake Master Cylinde				
	280SL	107.042 up to 000988			
	280SLC	107.022 up to 001211			
	350SL	107.043 from 011508 up to 012083			
	350SLC	107.023 from 009850 up to 010576			
	450SL	107.044 from 021172 up to 028299 Fed			
		up to 028292 CA			
	450SLC	107.024 from 007850 up to 011199 Fed			
		up to 011190 CA			
43-3002	Brake Master Cylinde	er with Sensor			
	450SL	107.044 from 028300 Fed			
		from 028293 CA			
		up to 044009			
	450SLC	107.024 from 011200 Fed			
		from 011191 up to 020046 CA			
43-3003	Brake Master Cylindo	or.			
43-3003	280SL	107.042 from 000989 up to 017463			
	280SLC	107.022 from 001212			
	350SL	107.043 from 012084			
	350SLC	107.023 from 010577			
	380SL	107.045 from 028725			
	380SLC	107.025			
	450SL	107.044 from 044010			
	450SLC	107.024 from 020047			
	500SL	107.046 up to 003462			
		- "T			

#### BRAKES - HOSES & BOOSTER

42-2076	Front Brake Hose -	either side - All 10/ Chassis except 560SL 10/.048
42-3022	Rear Brake Hose -	either side
	350SL	107.043 up to 010146
	350SLC	107.023 up to 007132
	380SL	107.045 European

	450SL 450SLC 450SL 450SLC 500SL 560SL	107.044 European 107.024 European 107.044 up to 011288 107.024 up to 001436 107.046 107.048
42-3023	Rear Brake Hose - ei	ther side
	350SL	107.043 from 010147
	350SLC	107.023 from 007133
	380SL	107.045
	380SLC	107.025
	450SL	107.044 from 001289
	450SLC	107.024 from 001437
42-2101	Brake Booster 9" - Fo	or Early Models
	280SL	107.042
	280SLC	107.022
	350SL	107.043
	350SLC	107.023
	380SL	107.045
	380SLC	107.025
	450SL	107.044
	450SLC	107.024
	500SL	107.046
		STEERING
	Idler Arm Repair Kit	- all 107 Chassis
46-2124		
46-2124 46-2140		U/ Chassis
	Steering Shock - all 1 Drag Link - all 107 C	
46-2140 46-3003	Steering Shock - all 1 Drag Link - all 107 C	Chassis
46-2140	Steering Shock - all 1 Drag Link - all 107 C	Chassis Repair Kit
46-2140 46-3003	Steering Shock - all 1 Drag Link - all 107 C Power Steering Box 1 560SL	Chassis Repair Kit 107.048
46-2140 46-3003	Steering Shock - all 1 Drag Link - all 107 C Power Steering Box 1 560SL 500SL	Chassis  Repair Kit  107.048  107.046 through 9/85
46-2140 46-3003 46-3005	Steering Shock - all 1 Drag Link - all 107 C Power Steering Box 1 560SL	Chassis  Repair Kit  107.048  107.046 through 9/85
46-2140 46-3003 46-3005	Steering Shock - all 1 Drag Link - all 107 C  Power Steering Box 1 560SL 500SL  Power Steering Hydr	Chassis  Repair Kit  107.048  107.046 through 9/85  aulic Pump
46-2140 46-3003 46-3005	Steering Shock - all 1 Drag Link - all 107 C  Power Steering Box 1 560SL 500SL  Power Steering Hydr 280SL	Chassis Repair Kit 107.048 107.046 through 9/85 aulic Pump M110.982
46-2140 46-3003 46-3005	Steering Shock - all 1 Drag Link - all 107 C  Power Steering Box 1 560SL 500SL  Power Steering Hydr 280SL 280SLC	Chassis  Repair Kit 107.048 107.046 through 9/85 aulic Pump M110.982 M110.982 M1116.982 10 up to 005800
46-2140 46-3003 46-3005	Steering Shock - all 1 Drag Link - all 107 C  Power Steering Box 1 560SL 500SL  Power Steering Hydr 280SL 280SLC	Chassis  Repair Kit 107.048 107.046 through 9/85 aulic Pump M110.982 M110.982 M1116.982 10 up to 005800 12 up to 016546
46-2140 46-3003 46-3005	Steering Shock - all 1 Drag Link - all 107 C  Power Steering Box 1 560SL 500SL  Power Steering Hydr 280SL 280SLC	Chassis  Repair Kit 107.048 107.046 through 9/85 aulic Pump M110.982 M110.982 M1116.982 10 up to 005800
46-2140 46-3003 46-3005	Steering Shock - all 1 Drag Link - all 107 C  Power Steering Box 1 560SL 500SL  Power Steering Hydr 280SL 280SLC 350SL,SLC	Chassis  Repair Kit 107.048 107.046 through 9/85 aulic Pump M110.982 M110.982 M1116.982 10 up to 005800 12 up to 016546 M116.982 10 up to 005800
46-2140 46-3003 46-3005	Steering Shock - all 1 Drag Link - all 107 C  Power Steering Box 1 560SL 500SL  Power Steering Hydr 280SL 280SLC 350SL,SLC  450SLC	Chassis  Repair Kit 107.048 107.046 through 9/85 aulic Pump M110.982 M110.982 M1116.982 10 up to 005800 12 up to 016546 M116.982 10 up to 005800 12 up to 016546
46-2140 46-3003 46-3005	Steering Shock - all 1 Drag Link - all 107 C  Power Steering Box 1 560SL 500SL  Power Steering Hydr 280SL 280SLC 350SL,SLC	Chassis  Repair Kit 107.048 107.046 through 9/85 aulic Pump M110.982 M110.982 M1116.982 10 up to 005800 12 up to 016546 M116.982 10 up to 005800

46-3015	Power Steering Pump Repair Kit w/o Seal - w/Vickers Pump  280SL,SLC M110.986  280SL M110.990  350SL,SLC M116.982  10 from 005801  12 from 016547  350SL,SLC M116.984  380SL,SLC M116.960  380SL M116.962			
	450SL,SLC M117.982 from 030109 450SL,SLC M117.985			
	500SL M117.960/117.962 560SL M117.967			
46-3018	Power Steering Pump Repair Kit – w/o Pump Seal			
	280SL,SLC M110.982/110.992			
	350SL,SLC M116.982 10 up to 005800			
	12 up to 016546			
	450SL,SLC M117.982 up to 030108			
	EXHAUS7			
49-2025 49-3005	Muffler Hanger - All 107 Chassis Rear Muffler - All except 560SL			
	FRONT AXLE			
21-0070 21-0071 30-2085 32-3001 33-0004 33-0005 33-0006 33-3005 33-3007 33-3008 33-3009	Tie Rod End - Right Hand Thread - All 107 Chassis Tie Rod End - Left Hand Thread - All 107 Chassis Tie Rod Assembly - Either side - All 107 Chassis except 560SL Front Stabilizer Bar Bushing Kit - All 107 Chassis except 560SL Front Wheel Seal - European - With ABS - All 107 Chassis except 560SL Front Wheel Bearing - Outer - All 107 Chassis Thru 1984 Front Wheel Bearing - Inner - All 107 Chassis Front Wheel Bearing Kit - All 107 Chassis Lower Control Arm Repair Kit - Inner - All 107 Chassis Upper Control Arm Repair Kit - Inner - All 107 Chassis Sub frame Mounting Kit - All 107 Chassis			
DRIVE SHAJT & REAR AXLE				
32-3002 41-0040A 41-3001 41-3002 41-3003	Connect Rod Torsion Bar to Rear Axle - All 107 except 560SL - 107.048 Drive Shaft Bearing - All 107 Chassis Flex Disc Repair Kit - Front or Rear - All 107 Chassis Drive Shaft Bushing - All 107 Chassis except 560SL Drive Shaft Center Support - All 107 Chassis except 560SL			

#### ACCELERATION CONTROL

30-3002 30-3004	Accelerator Pedal - All 107 Chassis Accelerator Bushing (Ball) Except 560SL - All 107 Chassis				
05-2024 05-3066	Master Link - For Do Chain Tensioner	warns and components buble Chains - 107 Chassis  M117.982 from 030109 Fed			
05-3088		M117.982 from 019517 CA M117.985			
	450SL,SLC 560SL	M117.967			
05-3089	Timing Chain, Single 380SL,SLC 380SL				
05-3090	Timing Chain	M116.962 1984 & 1985			
	8	INGINE - GENERAL			
01-3027 01-3028 13-3001 18-2072	Oil Fill Cap - All 107 Gasket, Oil Fill Cap - Idler Pulley - All 107 Oil Pressure Relief V 450SL,SLC 450SL,SLC	for PN 01-3027 Chassis Valve			
		FUEL SYSTEM			
07-3008	Seal, Injection Nozzle 380SL,SLC 380SL 560SL	e M116.960 M116.962 M117.967			
07-3009	Cold Start Valve, E.F. 450SL,SLC	T.I.			
07-3014	Injection Nozzle E.F. 405SL,SLC				
07-3015	Injection Nozzle, C.I. 380SL,SLC 380SL	M116.960 M116.962			
07-3016	450SL,SLC 560SL	W111/.985			

07-3017	Seal, Injection Nozzl	
05.2010	450SL,SLC	
07-3018	Seal, Injection Nozzl	
	450SL,SLC	
		up to 026125 Fed
21 00420	C C I 1:	up to 019516 CA
31-0042C	Gas Cap - non-Locki	
31-0042D	Gas Cap - Locking -	All 107 Chassis
	R	ADIATOR   COOLING
20-3074		(212 Switch) - 107 Chassis
20-3002		nermostat Housing and Gasket
	450SL,SLC	M117.982
	450SL,SLC	
20-3005	Thermostat 75°C Wit	
	450SL,SLC	
	450SL,SLC	
20-3006	Thermostat 84°C Wit	•
	380SL,SLC	
	380SL	M116.962
20-3009	Viscous Fan Clutch	N/117 000
50.2002	450SL,SLC	
50-3002	Radiator Cap - All 10	O/ Chassis
50-3003	Overflow Tank	107.042
	280SL	107.042
	280SLC	107.022
	350SL	107.043 from 01150
	350SLC 380SL	107.023 from 009850 107.045
	380SLC	107.043
	450SL	107.023 107.044 from 021172
	450SLC	
	500SL	107.044 Holli 007830 107.046
	ENAINE SHOO	RKS & TRANSMISSION MOUNTS
24-3016	Transmission Mount	
	380SLC	107.025
	380SL	107.045
	450SL	107.044 from 005814
	450SLC	
	560SL	107.048

#### CREDIT CARD AUTHORIZATION FORM

To: Millers Industries Inc.
DBA. MILLER'S INC.
1506 W Whispering Wind Dr
Ste 120
Phoenix AZ,85085

I hereby give my authorization for your company to debit my Visa/American Express/Discover/ MasterCard listed below for any telephone/fax/email request for the purchase of any parts related to my orders.

NAME/COMPANY NAME (As it appears on the card)

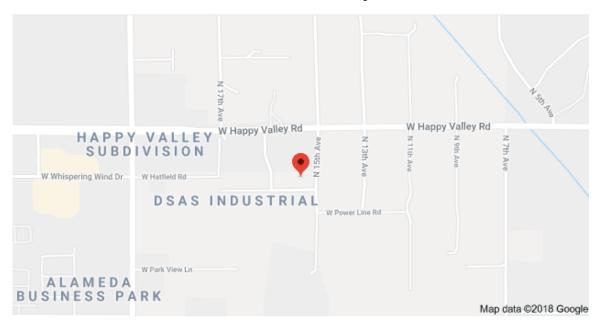
CURRENT BILLING A	ADDRESS		
City:	State/Province:	ZIP Code:	
Country:			
	Circle here if same as above)		
Address:			
City:	State/Province:	ZIP Code:	
Country:			
CREDIT CARD INFOR	RMATION:		
Card Type: Visa/Master	Card/American Express/Discove	r/Other	
Card Number:	<u></u>		
Expiration Date:			
	digit on front side / 3 digit on ba	ck side	
This Agreement shall	l remain in effect until revo	oked in writing	
Signature:		Date:	

This form is required if your order is **NOT** shipped to your billing address

M	Miller's I	nc. Of	RDER FORM			Order By Int www.millermb	
BILL TO:					Order By Phone 1 (800) 338-7787		
BUSIN	NAMEBUSINESS NAMEADDRESS				International Customers Call 1 (714) 557-0115		
CITY	:55			_	Order By Fax 1 (928) 233-8966		
STATEZIP DAYTIME PHONE ( ) E-MAIL ADDRESS					Order By Mail Miller's Inc. 1506 W Whispering Wind Dr Ste 120		
SHIP TO:  NAME BUSINESS NAME ADDRESS ADDRESS CITY STATE DAYTIME PHONE ( )				_ _ _		This order is ar Mod	for a
Quantity	Item Number	Description		Color		Unit Price	Total
						Subtotal	
		PAYMENT	Γ			Sales Tax	
Pers	sonal Check (Nam	e, Address & Ch	neck number must be i	mprinte	ed)	Core De-	
	•	•	S. funds on a U.S. Ba		,	Shipping	
Credit C		_	DiscoverAme			TOTAL	
(Domestic Billing address must be same as shipping address)  Name on Card					SPECIAL INS	TRUCTIONS	
	Card NumberExpCSC						
	Signature						

## How to Find Us

#### Miller's Inc in Arizona



1506 W Whispering Wind Dr #120

Phoenix, AZ 85085

Open M-7 8am-5pm



714-557-0115



sales@millermbz.com



928-233-8966



₩ www.millermbz.com